

Kingdee International Software Group

2021 Interim Results Announcement

Stock Code: 268.HK 19 August 2021





Business Highlights



Cloud Market Update



Cloud Strategy Update



CFO Report



Appendix





Business Highlights



Cloud Market
Update



Cloud Strategy
Update



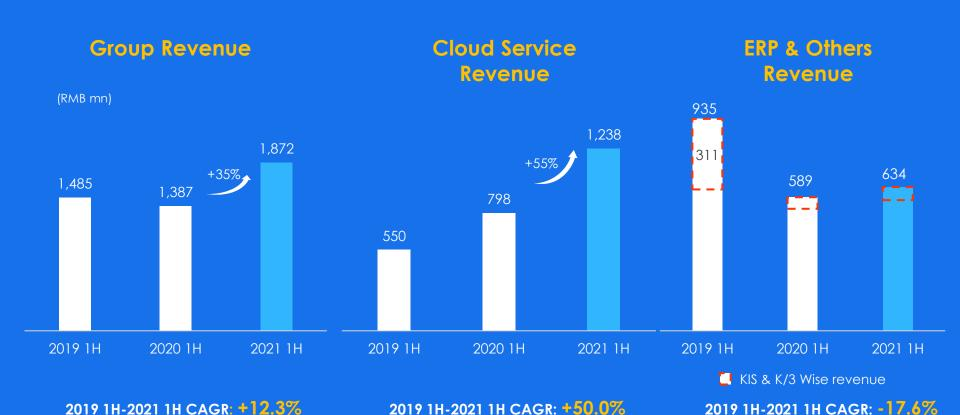
CFO Report



Appendix

Financial Summary





Growth of Cloud Services

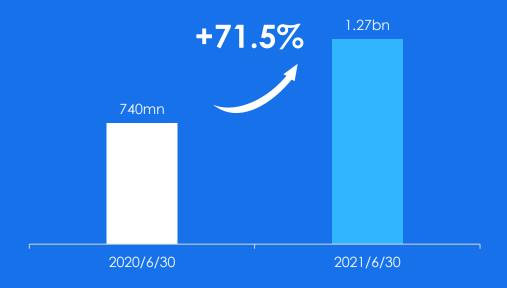




Growth of Cloud Subscription



Subscription ARR

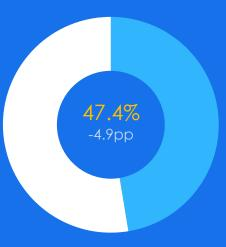


Subscription ARR reflects approximate annualized recurring revenue from Kingdee Cloud subscription services.

Key Financial Drivers - OPEX

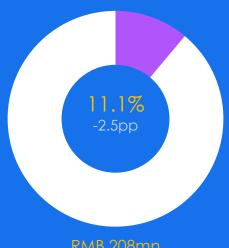


S&M as a % of total revenue



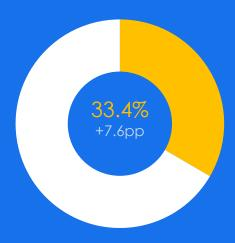
RMB 888mn +22.3% y-y growth

G&A as a % of total revenue



RMB 208mn +9.7% y-y growth

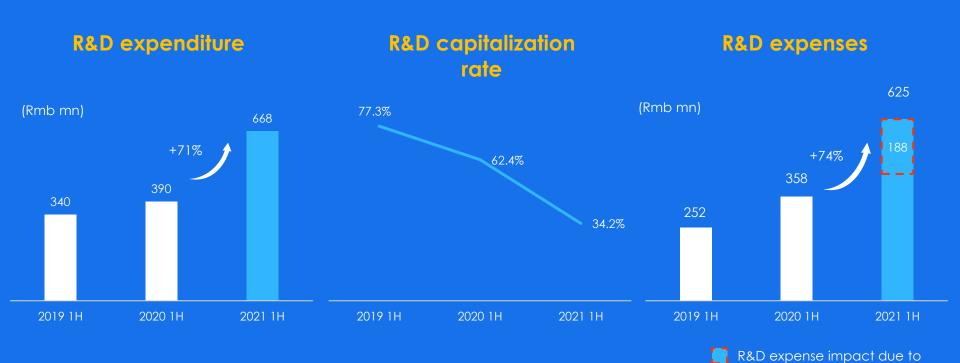
R&D as a % of total revenue



RMB 625mn +74.3% y-y growth

Key Financial Drivers – R&D expenditure & expenses





lower capitalization rate comparing to 2020 1H

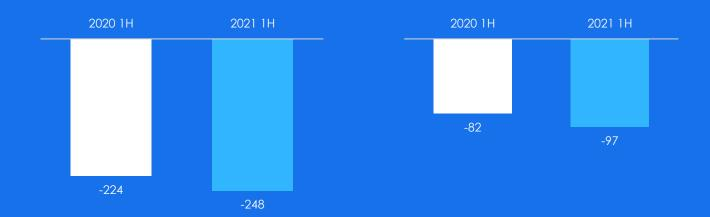
Key Financial Drivers – Net Profit, Operating Cash Flow



Net profit attributable to shareholders

Net Operating Cash Flow

(Rmb mn)



Growth of Cloud Contract Liabilities



(RMB'000)	2021 1H	2020 1H	Change
Subscription	1,007,563	552,868	82.2%
Others	236,473	158,617	49.1%
Total Cloud Contract Liabilities	1,244,036	711,485	74.9%



• Kingdee Cloud Cosmic

* Kingdee Cloud Constellation

Cosmic & Constellation – EBC Cloud for Large Enterprises







国家电投 SPIC

お商局集團



HAECO



中国华能集团有限公司 CHINA HUANENG GROUP CO.,LTD.



沙钢集团 SHAGANG GROUP





New austomers

105 **Upsell** austomers











永锋集团





金微酒 正能量







Y&Q

Rmb250mn

Total contract value

Rmb1.3mn Per new austomer

2016.7 **R&D** Launch

2018.8.8 V1.0 Launch

北方工业

→ 中国石油

2019.11 V2.0 Launch

2020.11 V3.0 Launch V4.0 Launch & Brand Upgrade









COI/ICH 海螺集团

河钢集团 HBIS GROUP



中联水泥

CICO 浙江交通集团



OCT革信城

















Cosmic & Constellation Milestone Achievement





Global HR System Phase One officially on-boarded. Huawei and Kingdee will continue to move forward with the system, jointly building the digital capability for the future



Cosmic-based integrated ERP on-boarded on 1 Jan 2021. With stable performance, it successfully replaced three original ERP systems, a major breakthrough in local substitution and system innovation.

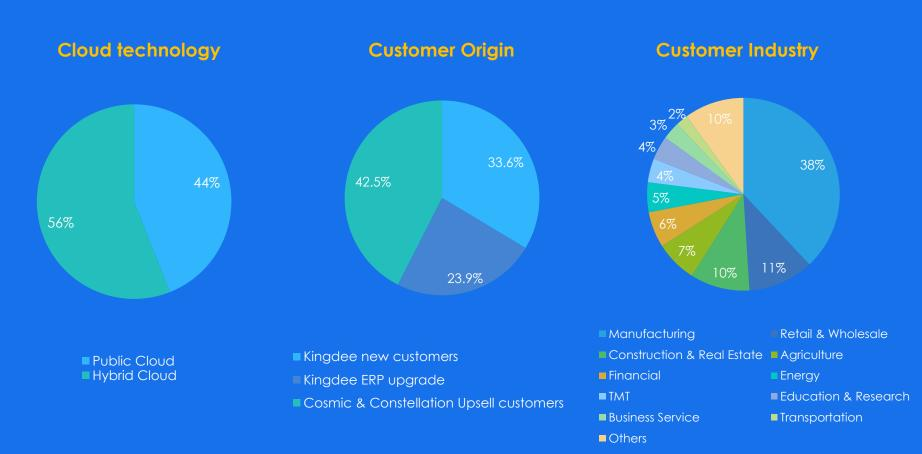


Phase Two on-boarded several Constellation modules, which realized significant improvement on invoice management efficiency and treasury planning accuracy.

Proven capability & competitiveness with replacing complete or core global ERP systems for over 70 customers

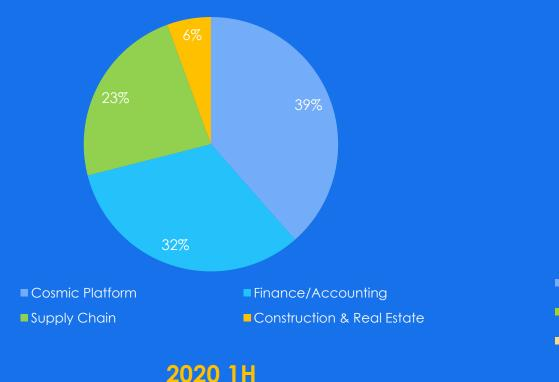
Cosmic & Constellation Customer Analysis

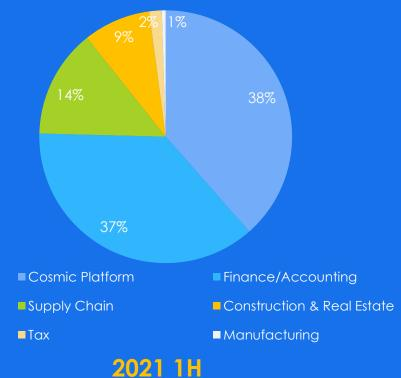




Cosmic & Constellation Subscription Distribution







Cosmic PaaS Portfolio



Work Flow Cloud

- 4 apps
- Work flow service
- Business flow service
- Message center
- Business center

Integration Service Cloud

- 2 apps
- Integration management
- Data center

Block Chain Cloud

3 apps

- Block chain control center
- Block chain deploy service
- Block chain deposit service

Data Service Cloud

3 apps

- Light analysis
- Map
- Data middle platform

Development Service Cloud

5 apps

- Development platform
- Development management
- Work flow development
- Open platform
- Unit testing

Al Service Cloud

4 apps

- · Chatterbot platform
- Kingdee Al voice assistant
- Visual identity service
- RPA

Constellation SaaS Portfolio



Finance Cloud

71 apps

- Financial Accounting Cloud
- Enterprise Performance
 Cloud
- Mgmt Accounting Cloud
- Tax Cloud
- Cash Mgmt Cloud
- Employee Service Cloud

Supply Chain Cloud

31 apps

- Purchase Cloud
- Sales Cloud
- Inventory Cloud
- Supplier
 Relationship Cloud

Manufacturing Cloud

40 apps

- Production Manufacturing Cloud
- Manufacturing coordination Cloud
- Manufacturing Execution Cloud
- Quality Cloud
- Equipment Cloud
- Product Service Cloud

Project Cloud

10 apps

- Project initiation
- Project task
- Project process
- Project investment

Coordination Office Cloud

9 apps

- Coordination Portal
- Coordination approve
- Smart Check in
- Knowledge Center
- Time Helper

Marketing Cloud

55 apps

- B2B Ecommerce Center
- B2B Mall
- Retail Management
- Ecommerce Management
- Store Coordination
- Sales Promotion Management

HR Cloud

63 apps

- Core HR Cloud
- HR Platform Service Cloud
- Organization Development Cloud
- Salary Welfare Cloud
- HR Supply Chain Cloud
- Social Insurance & Tax Cloud

Data Analytics Cloud

6 apps

- Real-time Expenditure
 Insight
- Financial Reporting Cloud
- Industry Peer Analysis
- Smart Data Insight
- Sales Forecast
- Customer Value Analysis

Industries: Steel/Metallurgy, Real Estate, Construction, Property Mgmt, Modern Agriculture, Tobacco, Equipment Production, Foreign Trade, Asset Supervision and Administration, etc.

Cosmic PaaS: High productivity PaaS for Enterprises



Saas

High productivity PaaS level (Qualified domain, Enterprise application)

Kingdee Cloud Cosmic SaaS + PaaS Core Services

Selected in Global High Productivity SaaS Supplier Directory by Gartner

High control PaaS level

laaS + PaaS by HUAWEI Cloud, AWS, ALIBABA Cloud, TENCENT Cloud

laaS level

Cosmic PaaS: Integration with Major Cloud Players



- ♣ Kingdee + ★ 路讯云
- · Kingdee + Sugon

- · Kingdee 🕂 (一)阿里云
- Kingdee + 🎉 HUAWEI



























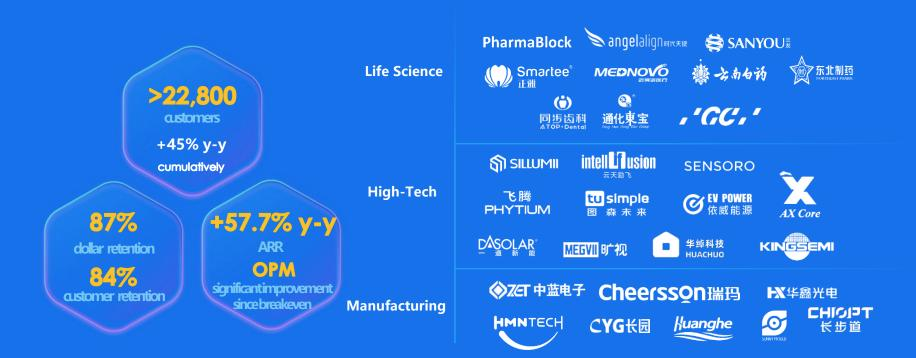




* Kingdee Cloud Galaxy

Galaxy – EBC Cloud for High-growth Enterprises





Galaxy Customer Analysis



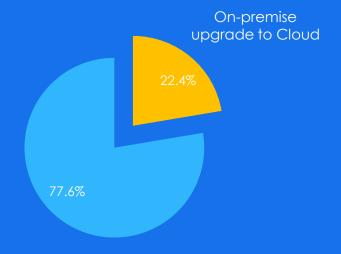
Customer subscription distribution

28% solutions

23% of customers have 2 of customers have 3+ solutions



2021 1H new customers mix



Galaxy SaaS Portfolio



Finance Cloud

35apps

- General Ledger
- Smart Accounting Platform
- Budget Mgmt
- Expense Mgmt
- Cost Mgmt
- Mgmt Accounting
- Cash Mgmt

Supply Chain Cloud

10apps

- Sales Mamt
- Purchase Mgmt
- Inventory Mgmt
- Inter-organization Settlement
- Bar-code Mgmt
- Supplier Relationship
- Credit Mgmt

PLM Cloud

24apps

- R&D Project Mgmt
- Design Document Mgmt
- Material Mgmt
- Material Standard
- Design BOM Mgmt
- Design Modification Mgmt
- CAD Software Integration

Manufacturing Cloud

10apps

- Engineering Data Mgmt
- Manufacturing Mgmt
- Outsource Mgmt
- Workshop Mgmt
- Quality Mamt
- Quality Assurance
- Manufacturing Line Production

MES Cloud

8apps

- Smart Workshop
- Equipment Online
- OEE Analysis
- Emergency Mgmt
- Fog Computing Deployment

Retail Cloud,

11apps

- Franchise Mgmt
- Multi-end POS System
- Store Coordination
- Membership Mgmt
- Promotion Mgmt

Omni-Channel Cloud

17apps

- BBC Distributor Portal
- BBC Business Center
- Order Plan Mamt
- Promotion Mgmt
- All Channel Membership Mgmt

Smart Data Analytics Cloud

5apps

- Store Sales Forecast
- Order Plan Forecast
- Smart Sales Forecast
- Order Risk Warning
- Customer Operating Analysis





* Kingdee Cloud Jingdou

Stellar & Jingdou Overview





5,700 customers Launched in 2020

Kingdee Cloud Jingdou

186,000 austomers 77% austomer retention







铠源科技



















CHIC BUS













Stellar & Jingdou SaaS Portfolio



Operation

8apps

- Retail Cloud (Unmanned Store, Cashier Free, Code Scan Purchase)
- Ordering Mall
- Supply Chain Cloud

Finance

8apps

- Finance Cloud
- Tax Cloud

Eco-system

5apps

- Customization
 Development Platform
- Open API
- APP Market Place
- DingTalk, Work Wechat Connection

Data Service

2apps

- Lite Analysis
- Smart Reporting
- Business Dashboard
- Data Platform

Industries: Wholesale, Retail, Technology, Professional Service, etc.





Business Highlights



Cloud Market Update



Cloud Strategy Update



CFO Report



Appendi>

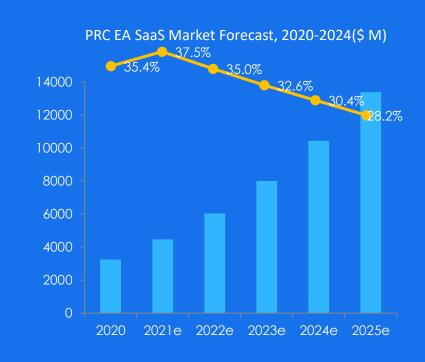
China Enterprise Application SaaS Market Trend



EA SaaS market CAGR in 2020-2025: **31.7%**

The EA SaaS market in China is becoming more and more mature, which is mainly focused on the following four sections

- Application SaaS
- Platform SaaS
- Ecosystem
- Hybrid Cloud



Cloud Market Recognitions

Gartner (Market Share: Enterprise Infrastructure Software, Worldwide, 2020)







- Only Chinese enterprise SaaS vendor ranked topfive market share in Gartner's 2020 Application Platform Software
- Only Chinese enterprise SaaS vendor selected into Gartner's Global Market Guide for Cloud ERP
- Only Chinese vendor won IDC's 2020 Global SaaS Customer Satisfaction Award, ranked No.1 in ERP SaaS customer satisfaction
- Only Chinese vendor selected into IDC's 2021 Asia Pacific Manufacturing ERP SaaS MarketScape, as a Contender
- Only company ranked No.1 market share in IDC's China's Enterprise SaaS ERM market for four consecutive years
- Only company ranked No.1 market in IDC's growth enterprise application software market for seventeen consecutive years





Business Highlights



Cloud Market
Update



Cloud Strategy Update



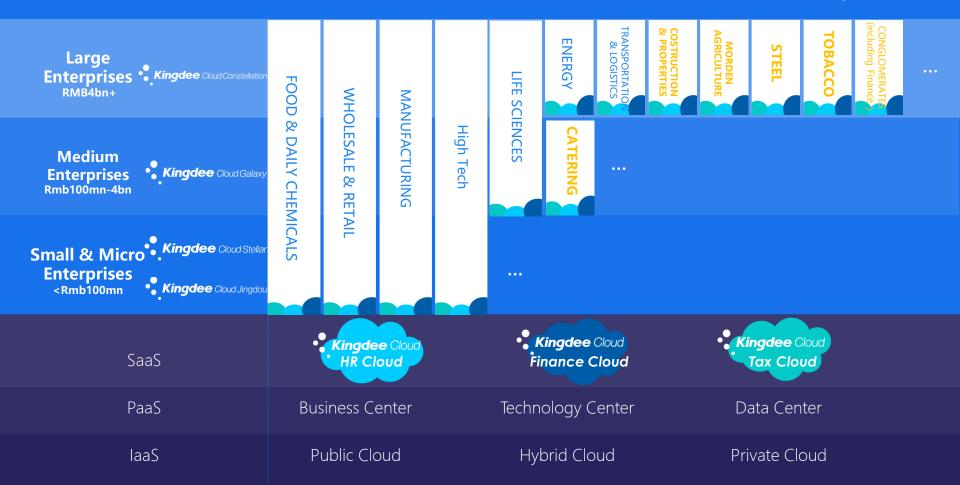
CFO Report



Appendix

Core Strategy - Platform + Finance & HR & Tax + Ecosystem





Xu Shaochun's WeChat Public Account





徐少春个人号 hi, 我是徐少春


In 2021 1H, received ~5,000 effective inquiries, and over 85% were product and service related.



这个数字化转型模型总结的好,可以 作为企业数字化转型的程序指引。

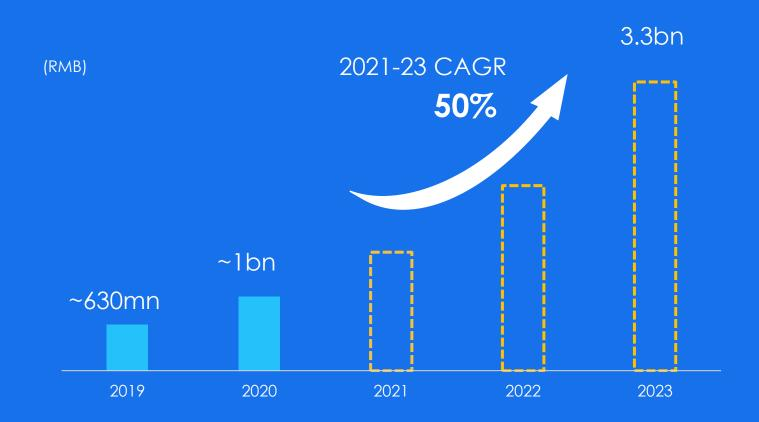


徐董,有数字化转型哲学手册 模版吗? In 2021 1H, received 240+ customer appreciation letters (+110% y-y) and customer complaints decreased by 40% yoy



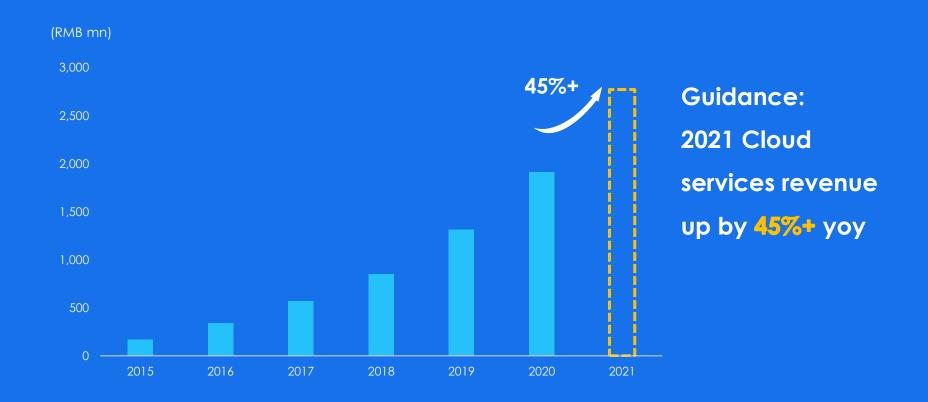
Subscription ARR Three-Year Target





Cloud Services Revenue Guidance









Business Highlights



Update



Cloud Strategy
Update



CFO Report



Appendix

Financial Overview



(RMB'000)	2021 1H	2020 1H	Change
Revenue	1,872,399	1,387,445	35.0%
Cost of Sales	-698,266	-496,951	40.5%
Gross Margin	62.7%	64.2%	-1.5pp
Total Operating Expenses	-1,747,844	-1,295,076	35.0%
Other Income & Gains	219,127	151,020	45.1%
Operating Profit	-354,584	-253,562	39.8%
Operating Margin	-18.9%	-18.3%	NA
Finance Income-net	21,975	4,633	374.3%
Loss before Income Tax	-325,136	-250,881	29.6%
Net Profit – Owner of the company	-248,108	-224,025	10.8%
Net Profit Margin	-15.3%	-17.4%	NA
Diluted EPS(cents)	-7.25	-6.87	5.5%
Stock-based compensation	55,463	89,714	-38.2%
Tax effects and adjustments*	6,933	11,214	-38.2%
Non-GAAP Net Profit	-199,578	-145,525	37.1%
Non-GAAP EPS(cents)	-5.83	-4.46	30.7%

Note: The Group believes that providing non-GAAP financial measures may prove useful to investors and enable investors to evaluate financial results in the same way management does
* Note: non-GAAP tax provisions uses a long-term projected tax rate of 12.5%





Business Highlights



Cloud Market
Update



Cloud Strategy
Update



CFO Report



Appendix

Total Revenue by Segments



(RMB'000)	2021 1H	% of Total Revenue	2020 1H	% of Total Revenue	Change
Cloud services business	1,238,258	66.1%	798,376	57.5%	55.1%
ERP and Others	634,141	33.9%	589,069	42.5%	7.7%
- Sale of software licenses	254,664	13.6%	206,479	14.9%	23.3%
- Maintenance & Services and Others	379,477	20.3%	382,590	27.6%	-0.8%
Total	1,872,399	100.0%	1,387,445	100.0%	35.0%

Software License by Segments



(RMB'000)	2021 1H	% of Total Revenue	2020 1H	% of Total Revenue	Change
EAS Cloud	133,351	7.1%	117,892	8.5%	13.1%
KIS	57,823	3.1%	51,031	3.7%	13.3%
Others	63,490	3.4%	37,556	2.7%	69.1%
Total software license turnover	254,664	13.6%	206,479	14.9%	23.3%

R&D Expenses



(RMB'000)	2021 1H	2020 1H	Change
Salaries and staff welfare	622,325	344,589	80.6%
Fixed costs	21,372	15,693	36.2%
Option & restricted stock expense	16,431	25,219	-34.8%
Travelling costs	5,810	3,116	86.5%
Others	1,973	1,138	73.4%
Total R&D costs	667,911	389,755	71.4%
Less: development costs capitalised	228,722	243,397	-6.0%
Capitalization rate	34.2%	62.4%	-28.2pp
Add: amortization	185,554	212,038	-12.5%
Total R&D expenses	624,743	358,396	74.3%
R&D expenses / Revenue	33.4%	25.8%	7.6pp

Selling & Marketing Expenses



(RMB'000)	2021 1H	2020 1H	Change
Salaries and staff welfare	573,398	441,623	29.8%
Sales promotion & marketing	204,484	186,361	9.7%
Fixed costs	41,930	34,578	21.3%
Travelling expenses	31,138	23,622	31.8%
Business advertising expenses	15,409	17,460	-11.7%
Project cooperation fee	9,987	12,800	-22.0%
<u>Others</u>	11,500	9,472	21.4%
Total	887,846	725,916	22.3%
S&M % of Total Revenue	47.4%	52.3%	-4.9pp

Administrative Expenses



(RMB'000)	2021 1H	2020 1H	Change
Salaries and staff welfare	129,217	116,294	11.1%
Option & restricted stock expenses	29,989	39,599	-24.3%
Fixed costs	21,298	13,947	52.7%
Professional service costs	16,974	10,893	55.8%
Employee recruitment and training expenses	4,254	3,092	37.6%
Travelling costs	2,269	2,192	3.5%
Others	3,552	3,186	11.5%
Total	207,553	189,203	9.7%
Admin. % of Total Revenue	11.1%	13.6%	-2.5pp

Other Gains



(RMB'000)	2021 1H	2020 1H	Change
VAT refund	69,655	52,540	32.6%
Government projects	22,761	15,289	48.9%
Rental income - net	35,915	38,634	-7.0%
Others	90,796	44,557	103.8%
Total	219,127	151,020	45.1%
VAT % of Total Revenue	3.7%	3.8%	



感謝 Thanks ihith